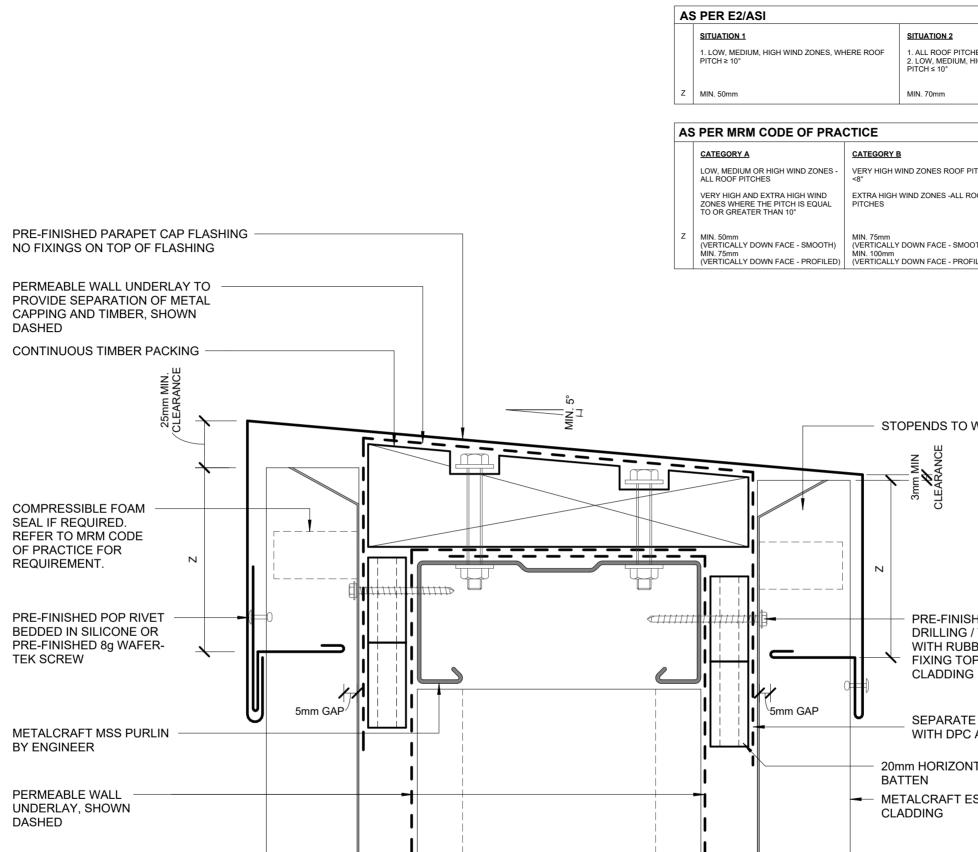
# **Espan 340<sup>®</sup> / 470<sup>®</sup>**

# **COMMERCIAL VERTICAL CLADDING**

DETAIL LIST	<u>Revision</u>	Date
E 01 PARAPET AND BALUSTRADE CAPPING	3.0	DEC 2024
E 02 SCUPPER W/ RAINWATER HEAD	3.0	DEC 2024
E 03 SOFFIT	3.0	DEC 2024
E 04 BUTT WINDOW HEAD	3.0	DEC 2024
E 05 BUTT WINDOW SILL	3.0	DEC 2024
E 06 BUTT WINDOW JAMB	3.0	DEC 2024
E 07 RECESSED WINDOW HEAD	3.0	DEC 2024
E 08 RECESSED WINDOW SILL	3.0	DEC 2024
E 09 RECESSED WINDOW JAMB	3.0	DEC 2024
E 10 METERBOX HEAD	3.0	DEC 2024
E 11 METERBOX SILL	3.0	DEC 2024
E 12 METERBOX JAMB	3.0	DEC 2024
E 13 INTERNAL CORNER	3.0	DEC 2024
E 14 EXTERNAL CORNER	3.0	DEC 2024
E 15 SOAKER FLASHING	3.0	DEC 2024
E 16 CHANGE IN CLADDING	3.0	DEC 2024
E 17 CLADDING ABUTMENT	3.0	DEC 2024
E 18 BOTTOM OF CLADDING (FLUSH)	3.0	DEC 2024
E 19 BOTTOM OF CLADDING (RECESSED)	3.0	DEC 2024
E 20 3D WINDOW FLASHINGS	3.0	DEC 2024
E 21 3D RAINWATER HEAD	3.0	DEC 2024







Espan 340<sup>®</sup> / 470<sup>®</sup>

<u>N 2</u>	SITUATION 3	
OF PITCHES IN VERY HIGH WIND ZONE IEDIUM, HIGH WIND ZONES WHERE ROOF 0°	1. FOR ALL ROOF PITCHES IN EXTRA HIGH WIND ZONES	
n	MIN. 90mm	

	CATEGORY C	CATEGORY D
ROOF PITCH	SED WIND ZONES UP TO 60 m/s	SED WIND ZONES UP TO 68 m/s
S -ALL ROOF	ALL ROOF PITCH	ALL ROOF PITCH
E - SMOOTH) E - PROFILED)	MIN. 100mm (VERTICALLY DOWN FACE - SMOOTH) MIN. 125mm (VERTICALLY DOWN FACE - PROFILED)	MIN. 100mm (VERTICALLY DOWN FACE - SMOOTH) MIN. 125mm (VERTICALLY DOWN FACE - PROFILED)

STOPENDS TO WALL CLADDING

PRE-FINISHED SELF DRILLING / TAPPING SCREW WITH RUBBER WASHER FOR FIXING TOP OF ESPAN™

SEPARATE BATTEN AND CLADDING WITH DPC AS REQUIRED

20mm HORIZONTAL CAVITY

METALCRAFT ESPAN™ VERTICAL

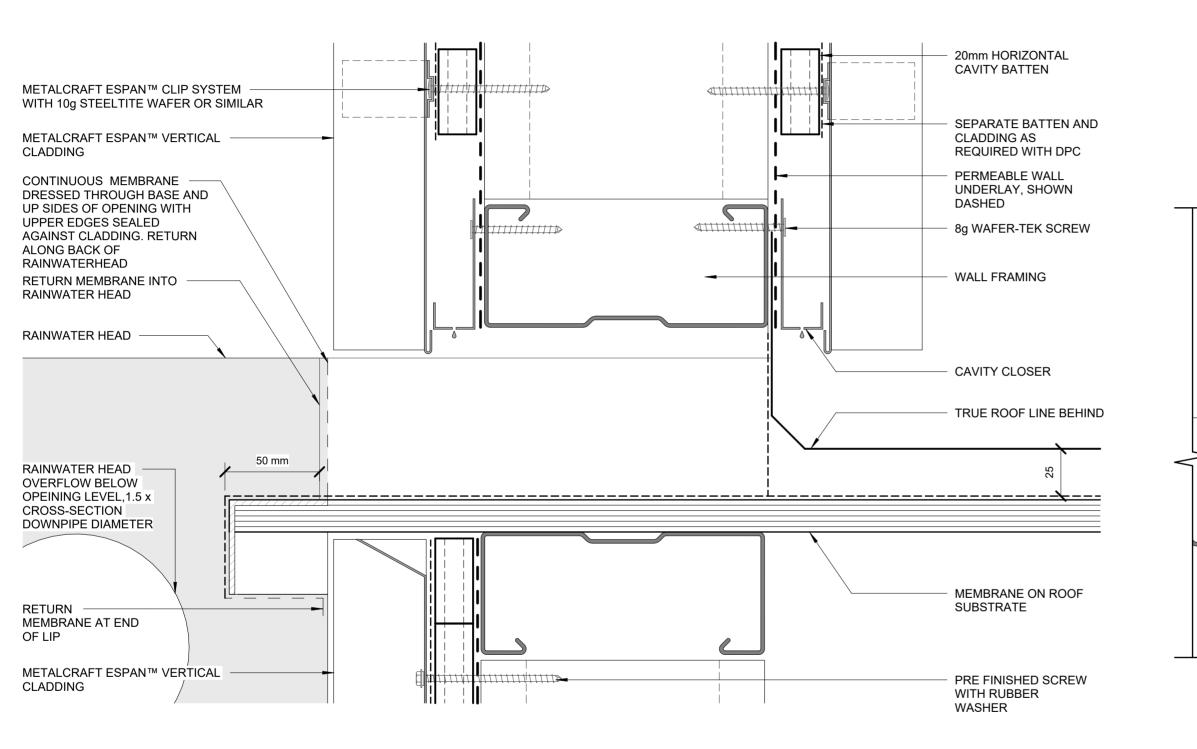
#### PARAPET AND BALUSTRADE CAPPING COMMERCIAL VERTICAL CLADDING

Rev. 3.0

Date DEC 2024

Scale 1:2

Sheet

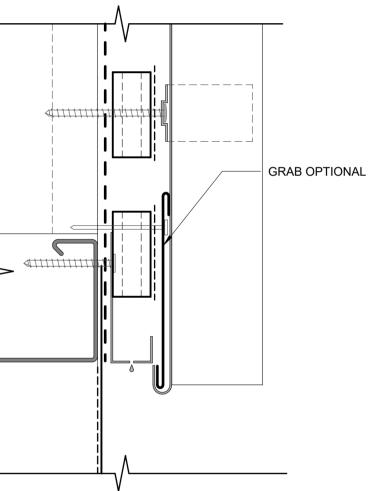




Espan 340<sup>®</sup> / 470<sup>®</sup>

Reference CVEP

### ALTERNATIVE OPTION



SCUPPER W/ RAINWATER HEAD COMMERCIAL VERTICAL CLADDING

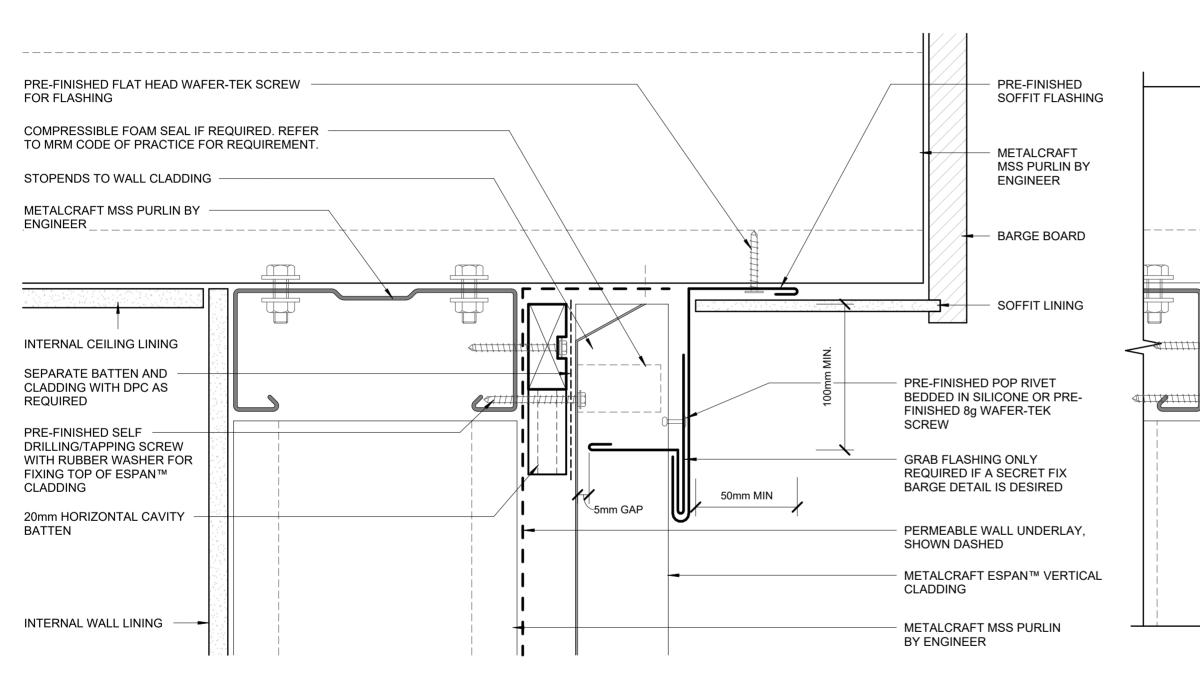
Rev. 3.0

COMMERCIAL VERTICAL CLAD

Date DEC 2024

Scale 1 : 2

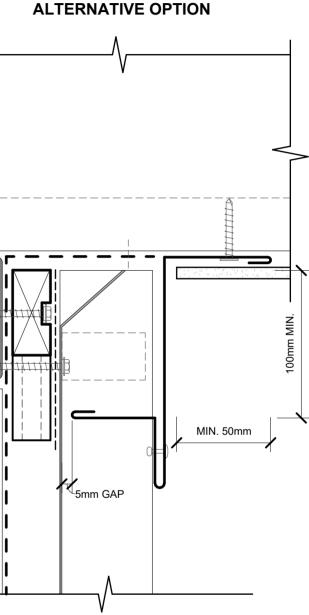
E 02





Espan 340® / 470®

Reference CVEP



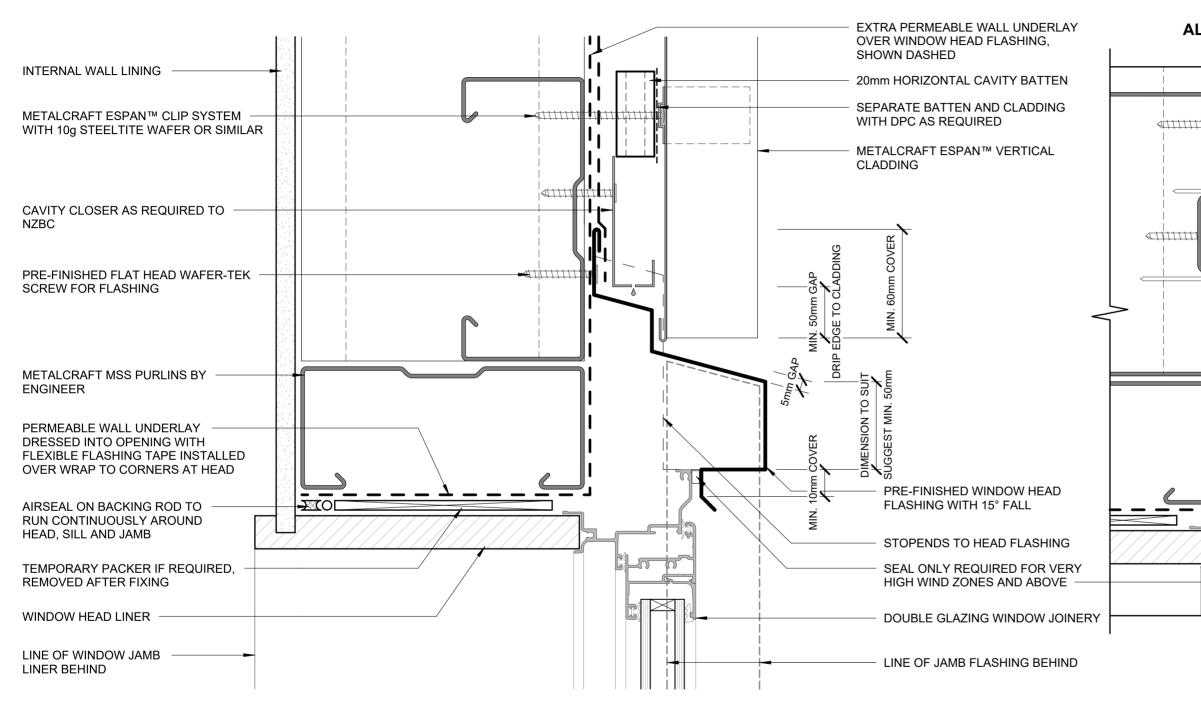


Rev. 3.0

Date DEC 2024

Scale 1:2

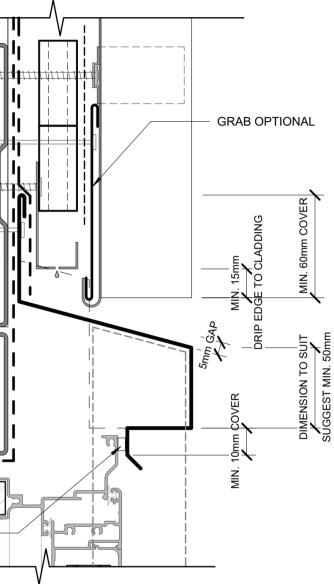
```
Sheet
```





Espan 340<sup>®</sup> / 470<sup>®</sup>

Reference CVEP

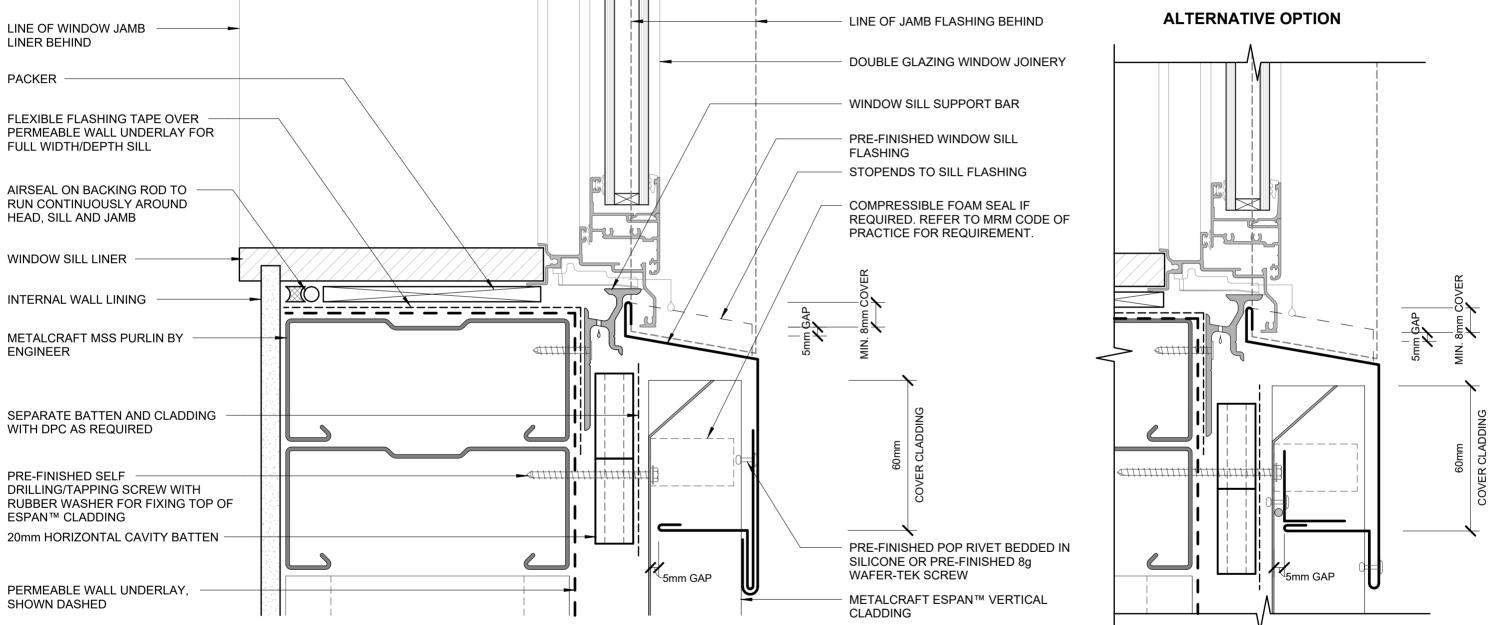


**ALTERNATIVE OPTION** 

#### **BUTT WINDOW HEAD** COMMERCIAL VERTICAL CLADDING

Date DEC 2024

E 04





Espan 340® / 470®

Reference CVEP

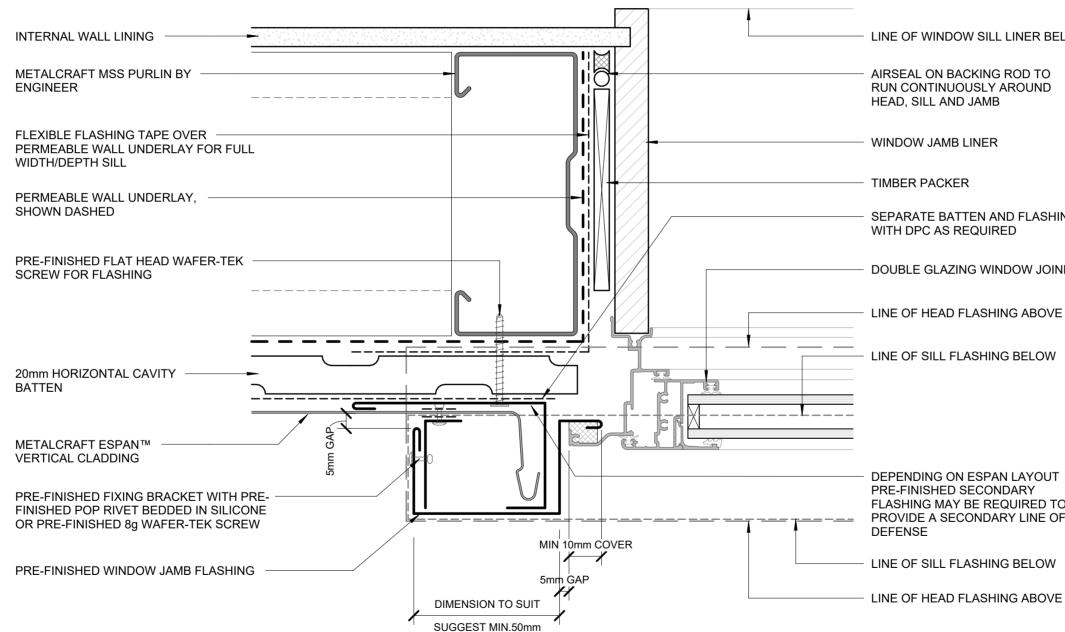
#### **BUTT WINDOW SILL** COMMERCIAL VERTICAL CLADDING

Rev. 3.0

Date DEC 2024

Scale 1:2

E 05





Espan 340<sup>®</sup> / 470<sup>®</sup>

Reference CVEP

LINE OF WINDOW SILL LINER BELOW

SEPARATE BATTEN AND FLASHING

DOUBLE GLAZING WINDOW JOINERY

FLASHING MAY BE REQUIRED TO PROVIDE A SECONDARY LINE OF

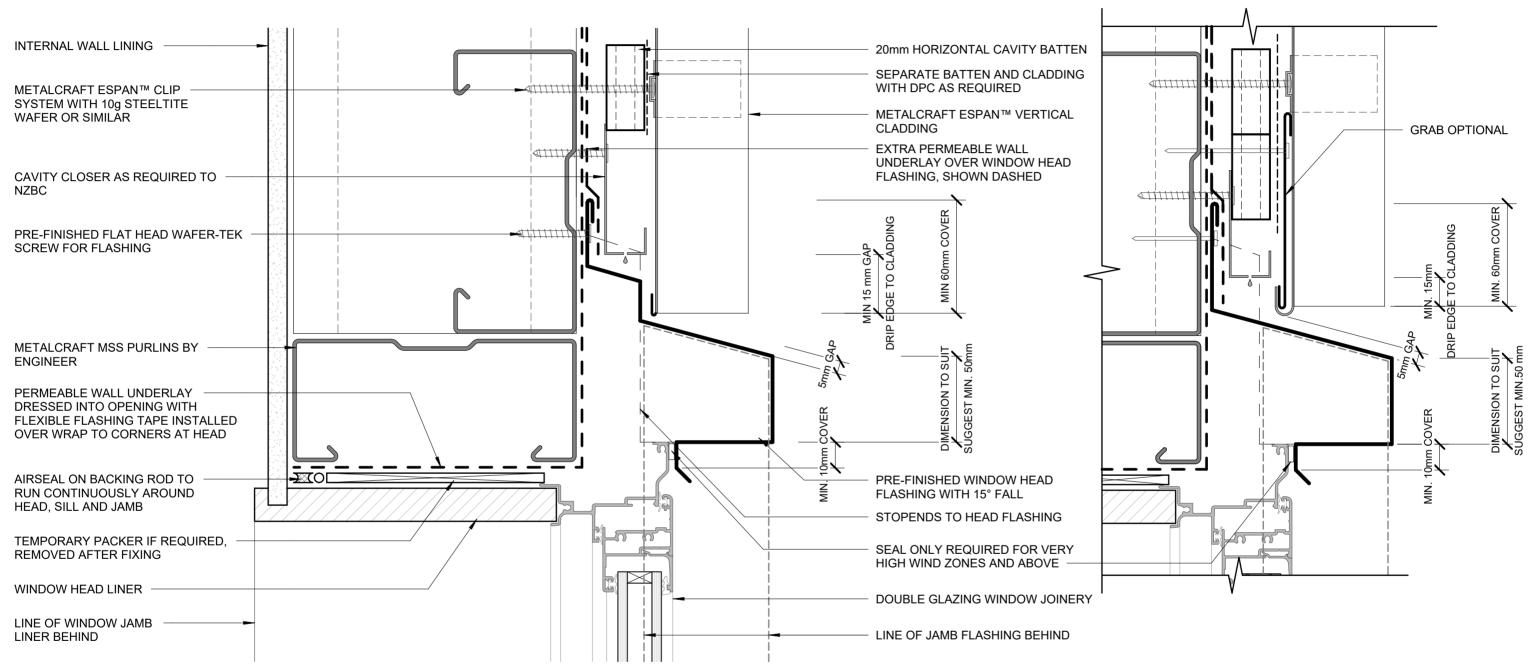
#### **BUTT WINDOW JAMB** COMMERCIAL VERTICAL CLADDING

Rev. 3.0

Date DEC 2024

Scale 1:2

E 06





Espan 340<sup>®</sup> / 470<sup>®</sup>

Reference CVEP

## **ALTERNATIVE OPTION**

#### **RECESSED WINDOW HEAD** COMMERCIAL VERTICAL CLADDING

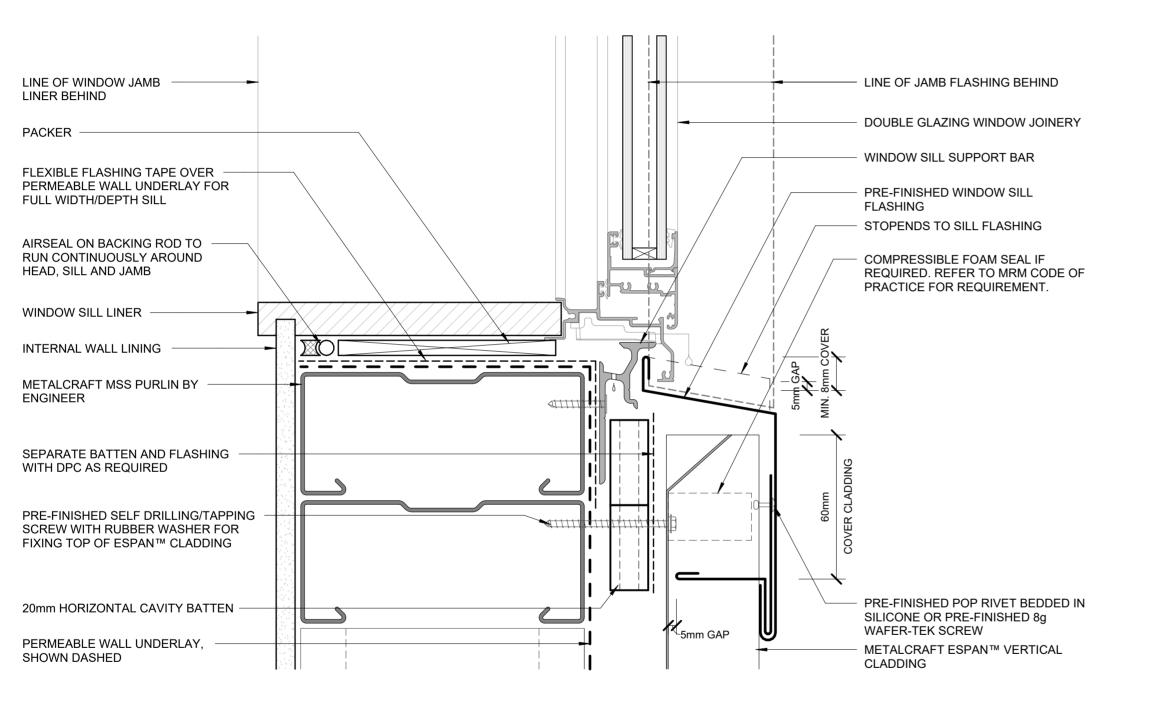
Rev. 3.0

Date DEC 2024

Scale 1:2

```
Sheet
```

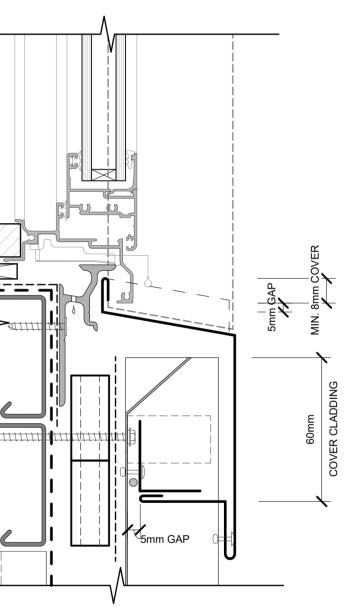
E 07





Espan 340<sup>®</sup> / 470<sup>®</sup>

Reference CVEP



#### ALTERNATIVE OPTION

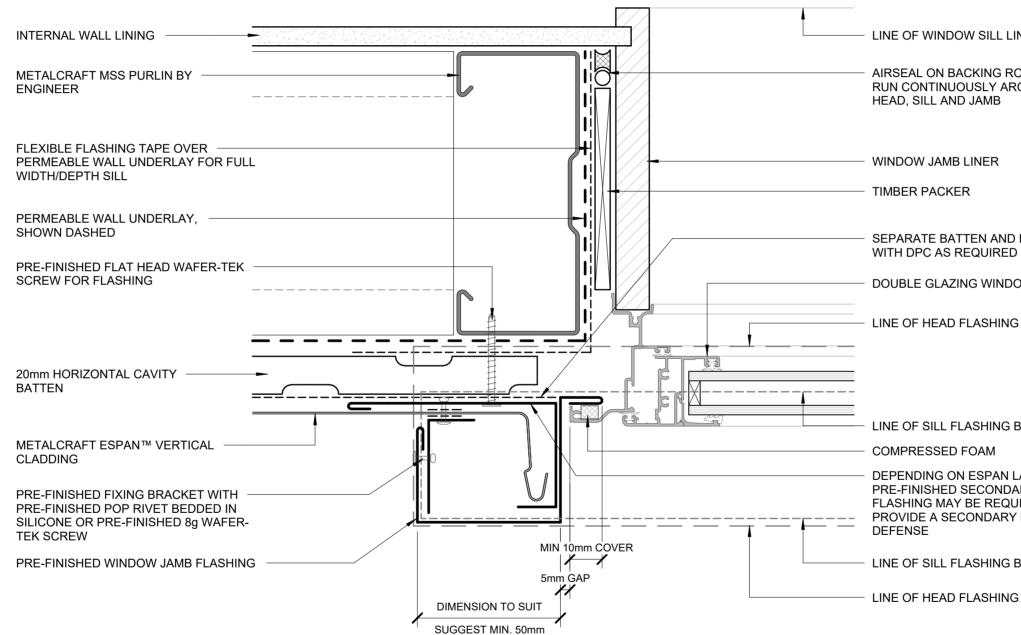
**RECESSED WINDOW SILL** COMMERCIAL VERTICAL CLADDING

Rev. 3.0

Date DEC 2024

Scale 1:2

E 08





Espan 340<sup>®</sup> / 470<sup>®</sup>

Reference CVEP

LINE OF WINDOW SILL LINER BELOW

AIRSEAL ON BACKING ROD TO RUN CONTINUOUSLY AROUND

SEPARATE BATTEN AND FLASHING

DOUBLE GLAZING WINDOW JOINERY

LINE OF HEAD FLASHING ABOVE

LINE OF SILL FLASHING BELOW

DEPENDING ON ESPAN LAYOUT PRE-FINISHED SECONDARY FLASHING MAY BE REQUIRED TO PROVIDE A SECONDARY LINE OF

LINE OF SILL FLASHING BELOW

LINE OF HEAD FLASHING ABOVE

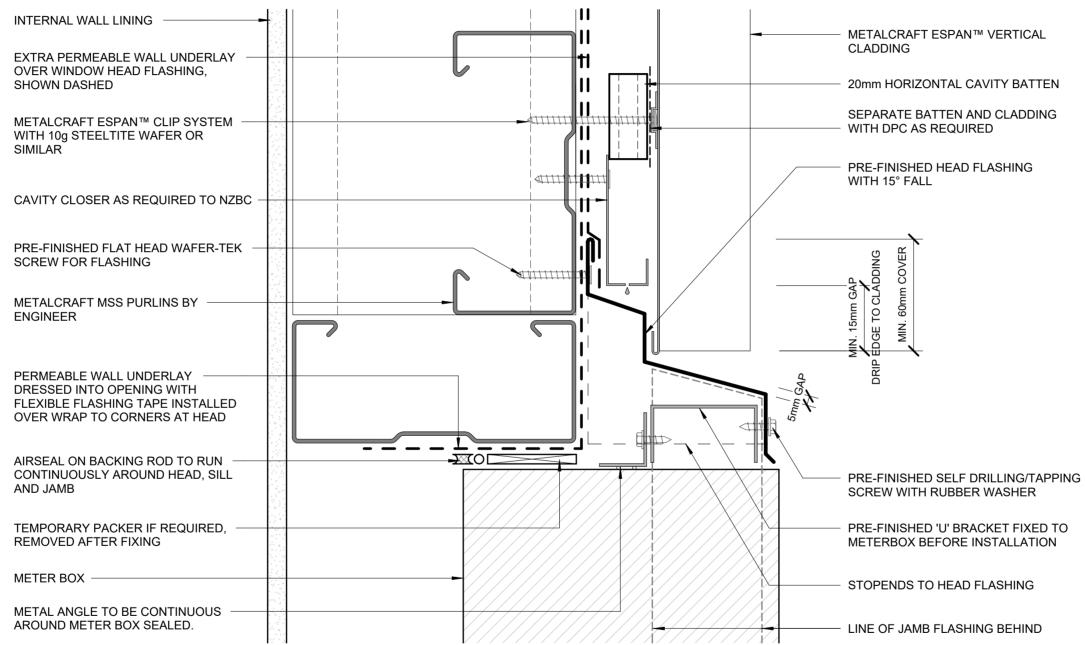
#### RECESSED WINDOW JAMB COMMERCIAL VERTICAL CLADDING

Rev. 3.0

Date DEC 2024

Scale 1:2

E 09





Espan 340<sup>®</sup> / 470<sup>®</sup>

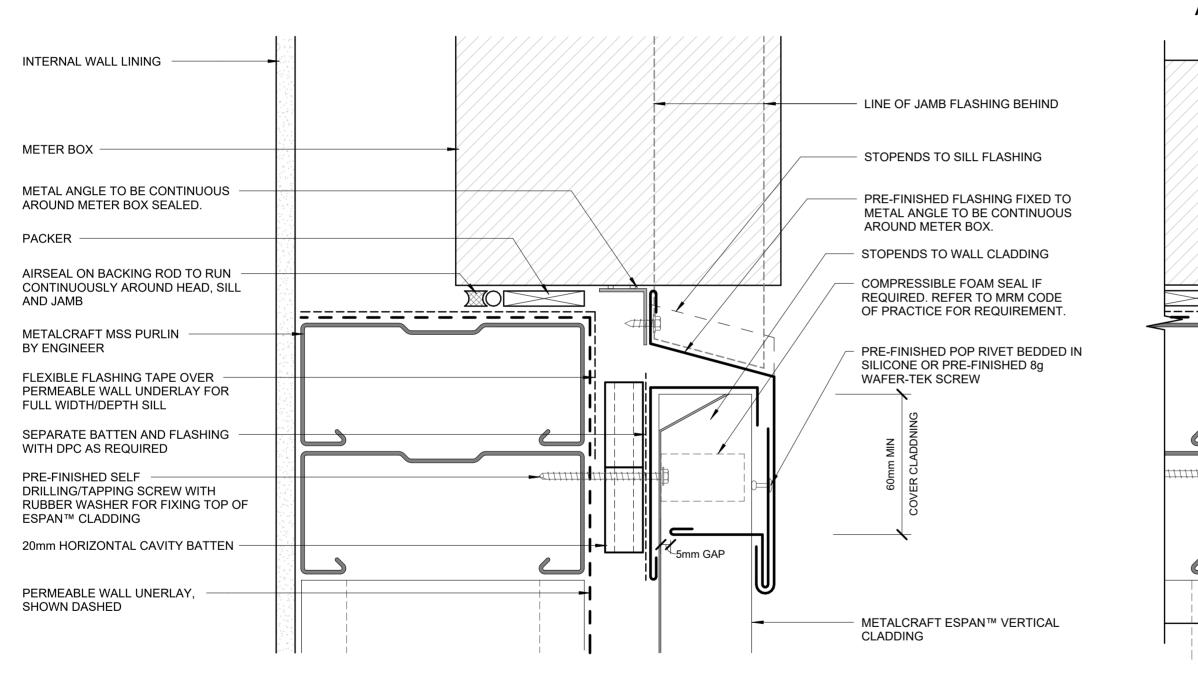
Reference CVEP

#### METERBOX HEAD COMMERCIAL VERTICAL CLADDING

Rev. 3.0

Scale 1:2

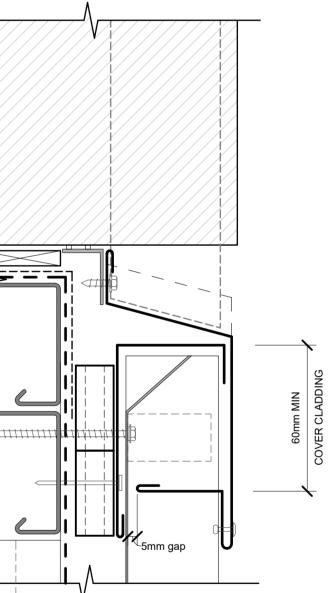
Sheet





Espan 340<sup>®</sup> / 470<sup>®</sup>

Reference CVEP



### **ALTERNATIVE OPTION**

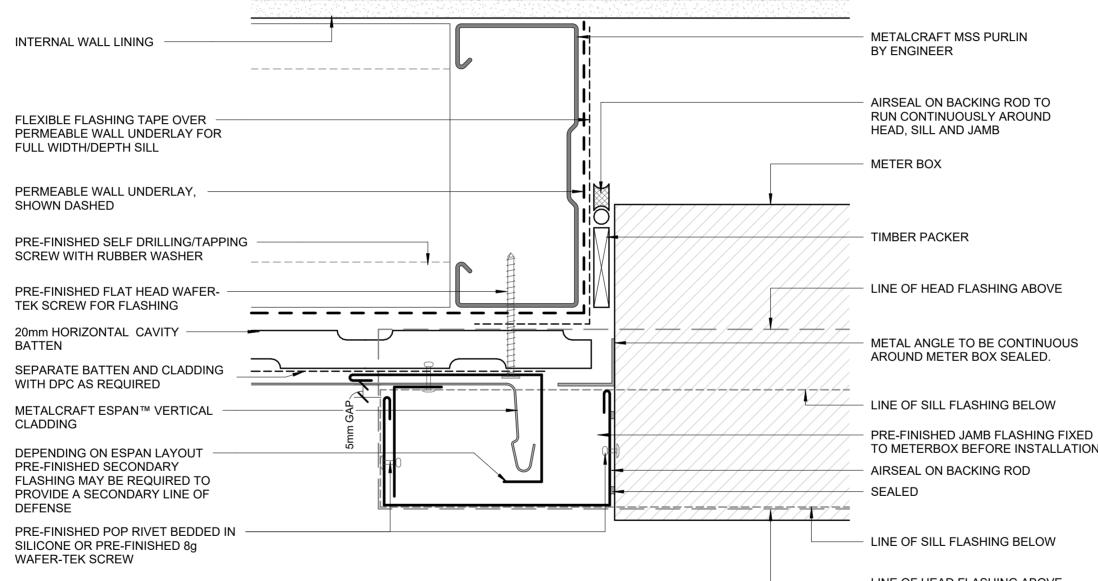
#### METERBOX SILL COMMERCIAL VERTICAL CLADDING

Rev. 3.0

Date DEC 2024

Scale 1:2

Sheet





Espan 340<sup>®</sup> / 470<sup>®</sup>

Reference CVEP

TO METERBOX BEFORE INSTALLATION

LINE OF HEAD FLASHING ABOVE

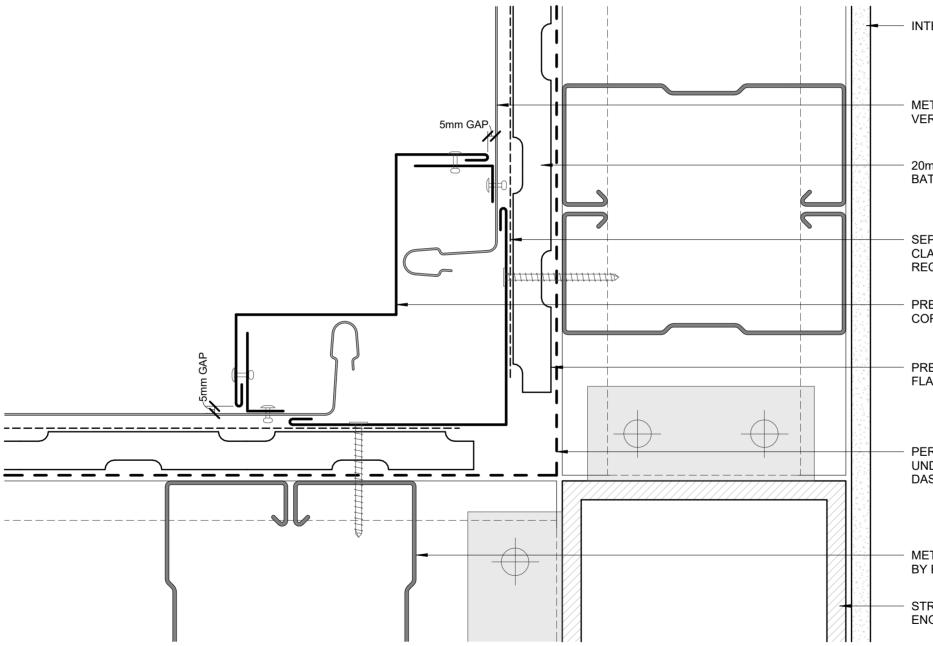
#### METERBOX JAMB COMMERCIAL VERTICAL CLADDING

Rev. 3.0

Date DEC 2024

Scale 1:2

Sheet





Espan 340<sup>®</sup> / 470<sup>®</sup>

Reference CVEP

INTERNAL WALL LINING

METALCRAFT ESPAN™ VERTICAL CLADDING

20mm HORIZONTAL CAVITY BATTEN

SEPERATE BATTEN AND CLADDING WITH DPC AS REQUIRED

PRE-FINISHED INTERNAL CORNER FLASHING

PRE-FINISHED SECONDARY FLASHING

PERMEABLE WALL UNDERLAY, SHOWN DASHED

METALCRAFT MSS PURLIN BY ENGINEER

STRUCTURAL COLUMN BY ENGINEER

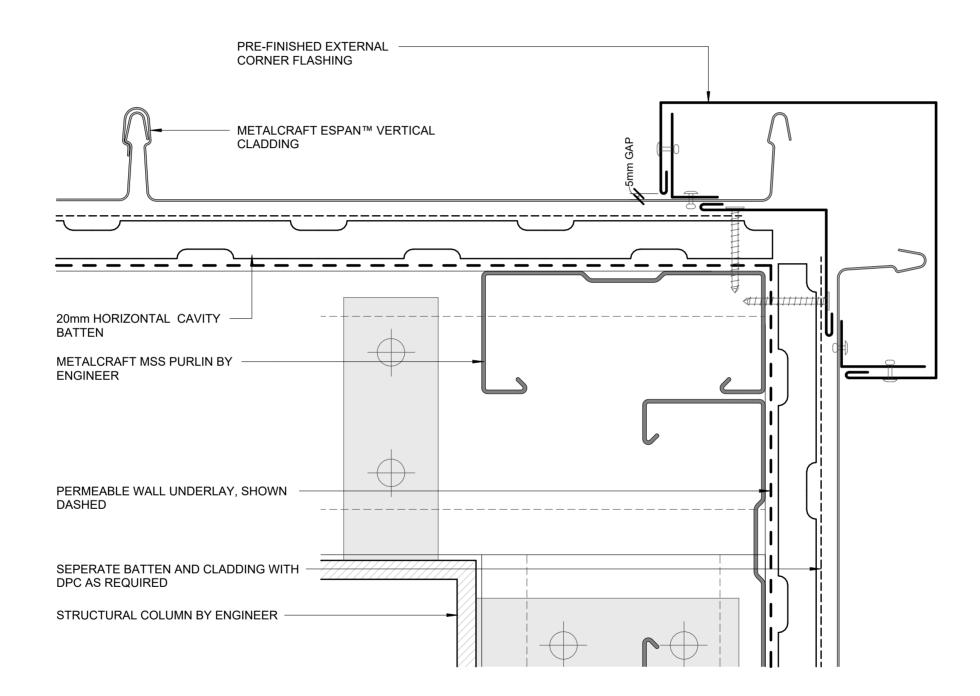
#### INTERNAL CORNER COMMERCIAL VERTICAL CLADDING

Rev. 3.0

Date DEC 2024

Scale 1:2

Sheet





Espan 340<sup>®</sup> / 470<sup>®</sup>

# EXTERNAL CORNER

Rev. 3.0

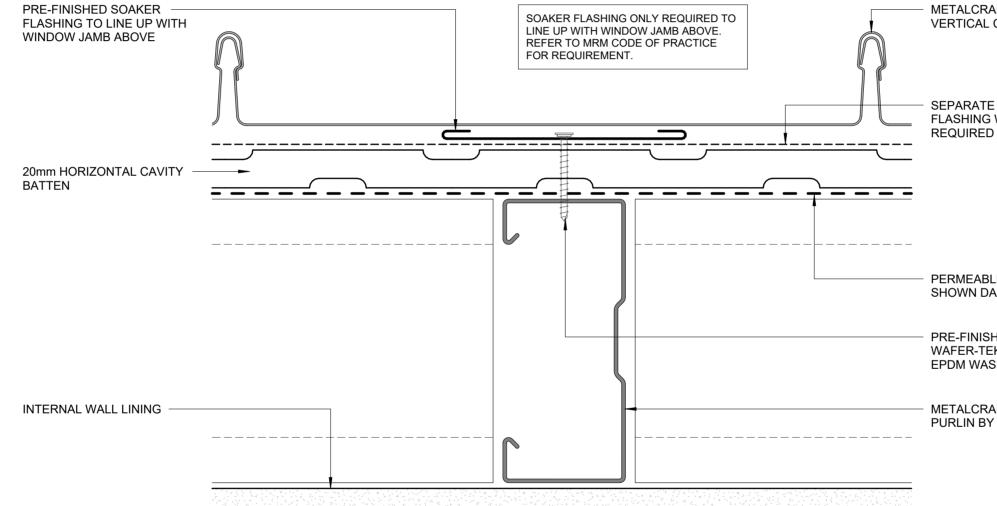
COMMERCIAL VERTICAL CLADDING

Date DEC 2024

Scale 1:2

Sheet

<u>E 14</u>





Espan 340<sup>®</sup> / 470<sup>®</sup>

Reference CVEP

METALCRAFT ESPAN VERTICAL CLADDING

SEPARATE BATTEN AND FLASHING WITH DPC AS

PERMEABLE WALL UNDERLAY, SHOWN DASHED

PRE-FINISHED FLAT HEAD WAFER-TEK SCREW WITH EPDM WASHER

METALCRAFT MSS PURLIN BY ENGINEER

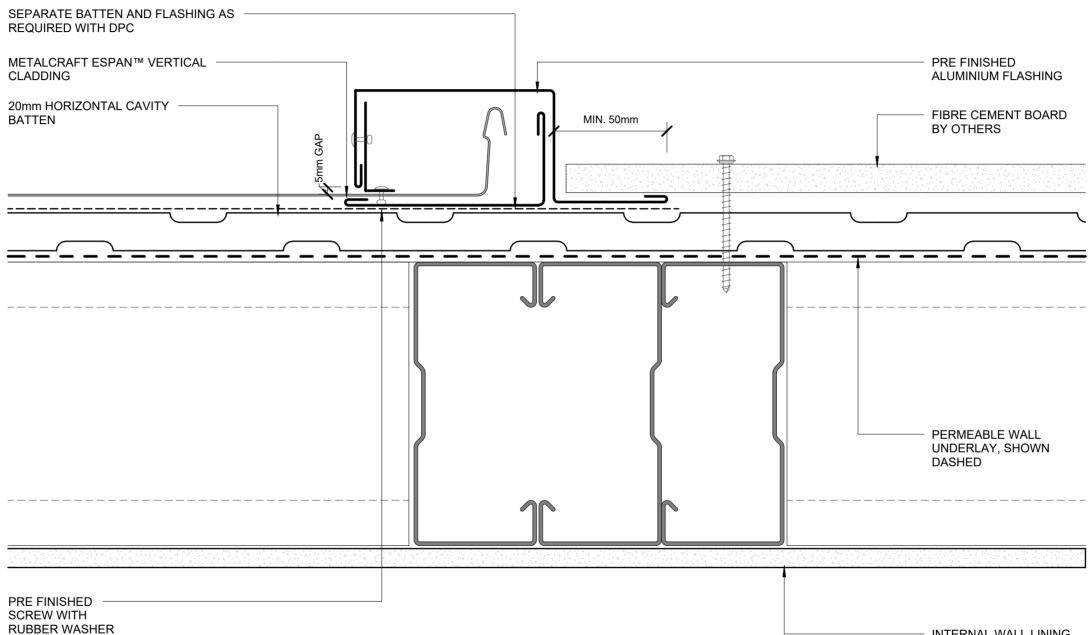
#### SOAKER FLASHING COMMERCIAL VERTICAL CLADDING

Rev. 3.0

Date DEC 2024

Scale 1 : 2

Sheet





Espan 340<sup>®</sup> / 470<sup>®</sup>

Reference CVEP

INTERNAL WALL LINING

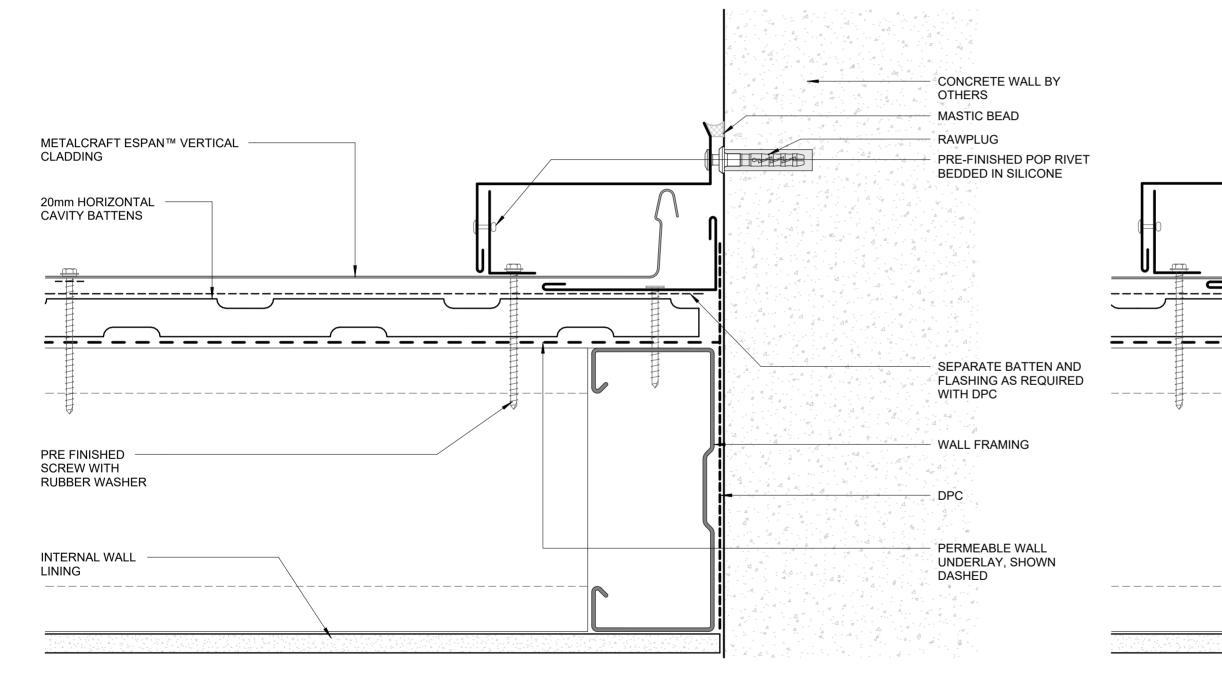
#### CHANGE IN CLADDING COMMERCIAL VERTICAL CLADDING

Rev. 3.0

Date DEC 2024

Scale 1:2

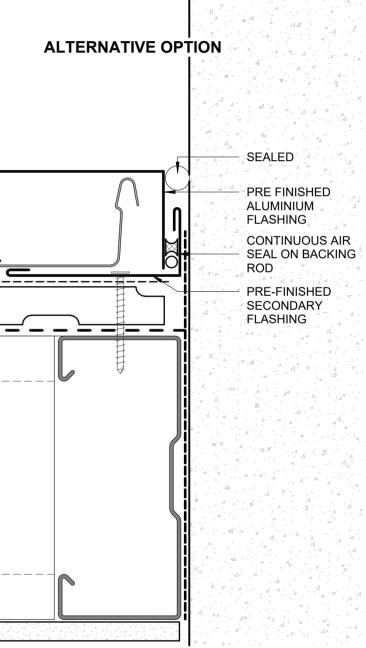
Sheet





Espan 340<sup>®</sup> / 470<sup>®</sup>

Reference CVEP



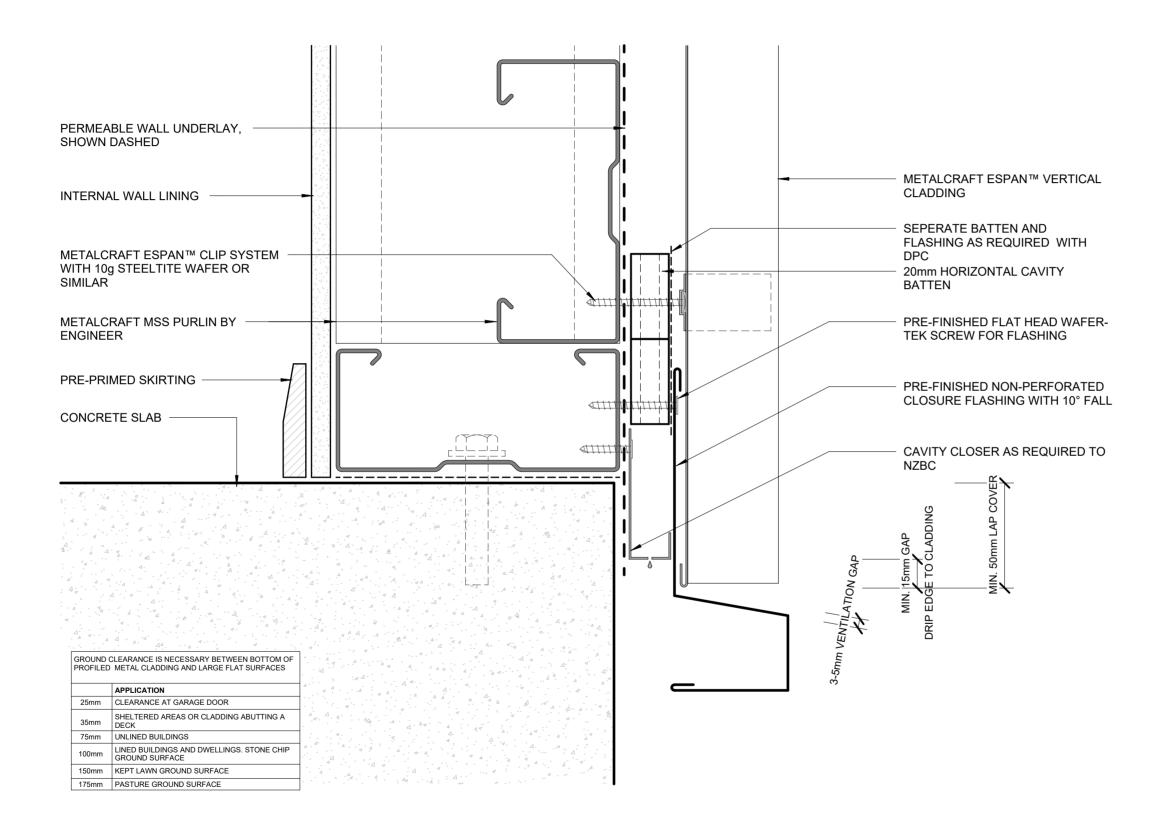
#### CLADDING ABUTMENT COMMERCIAL VERTICAL CLADDING

Rev. 3.0

Date DEC 2024

Scale 1 : 2

E 17





Espan 340<sup>®</sup> / 470<sup>®</sup>

Reference CVEP

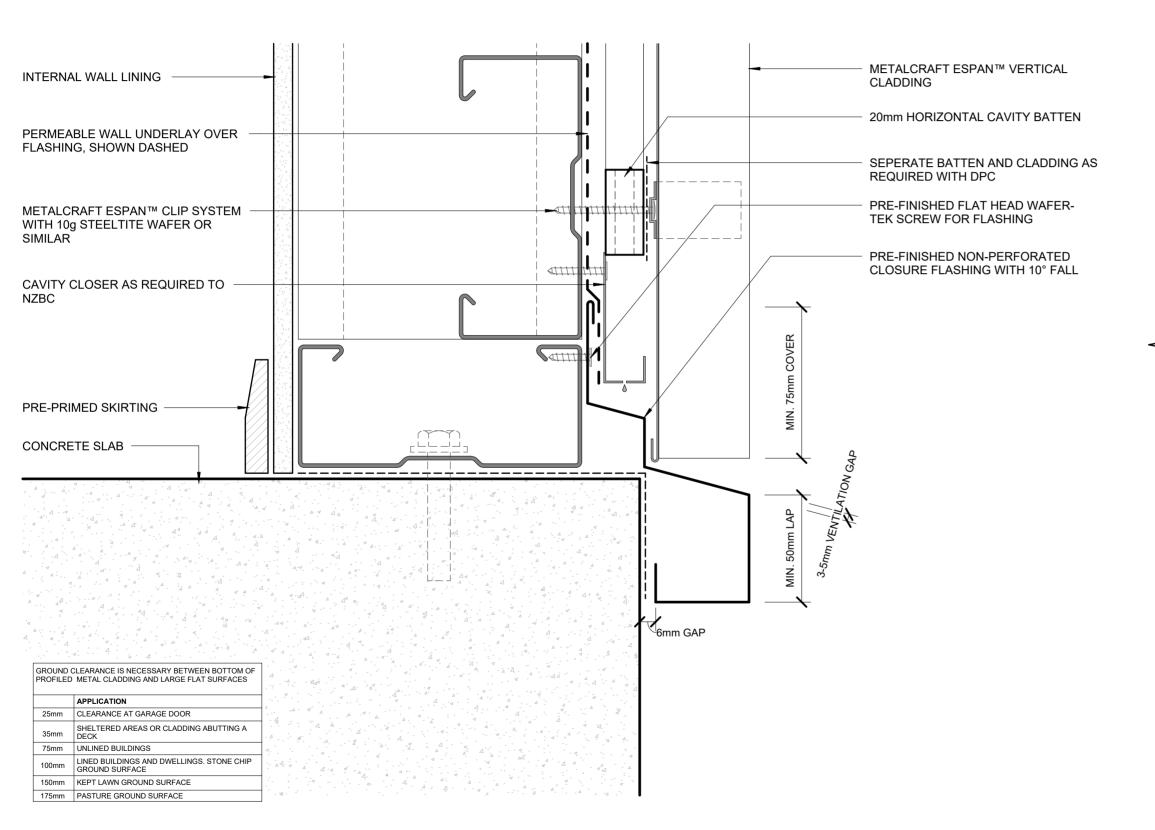
#### BOTTOM OF CLADDING (FLUSH) COMMERCIAL VERTICAL CLADDING

Rev. 3.0

Date DEC 2024

Scale 1:2

Sheet

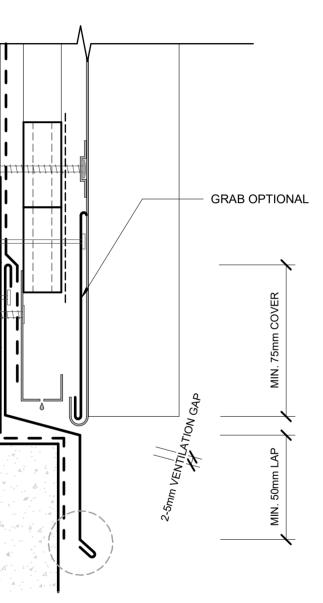




Espan 340<sup>®</sup> / 470<sup>®</sup>

Reference CVEP



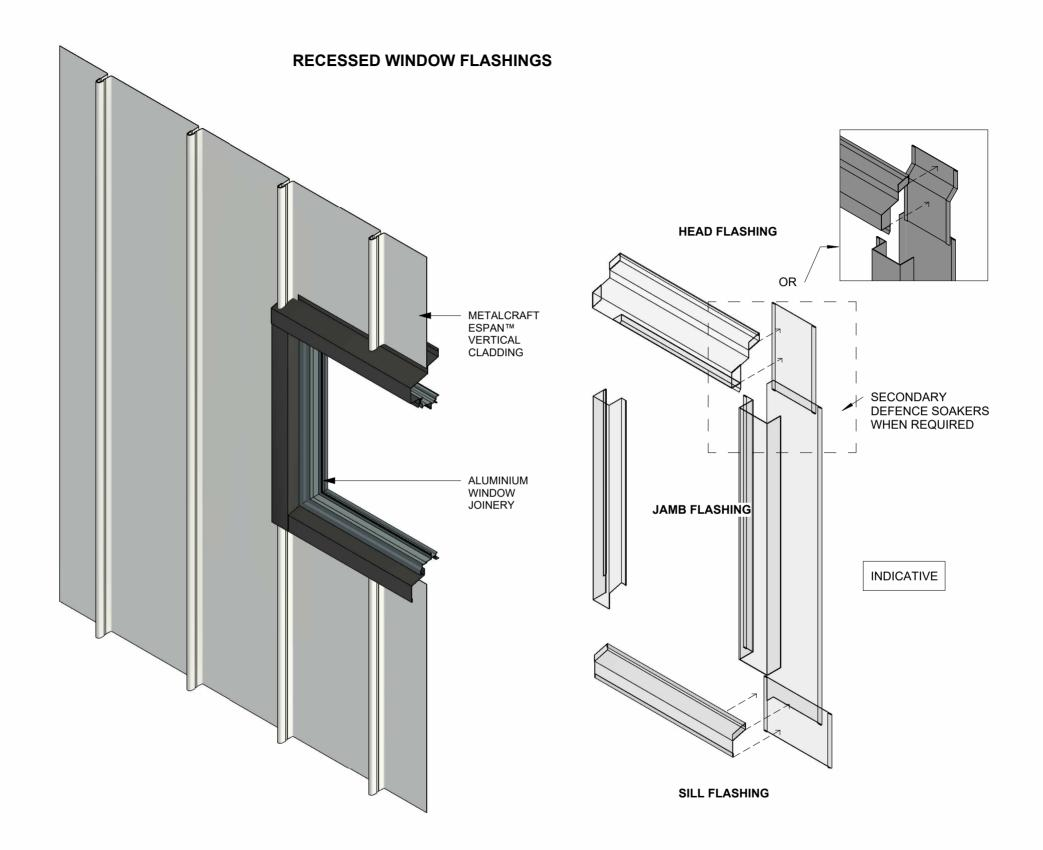


BOTTOM OF CLADDING (RECESSED) Rev. 3.0 COMMERCIAL VERTICAL CLADDING

Date DEC 2024

Scale 1:2

Sheet

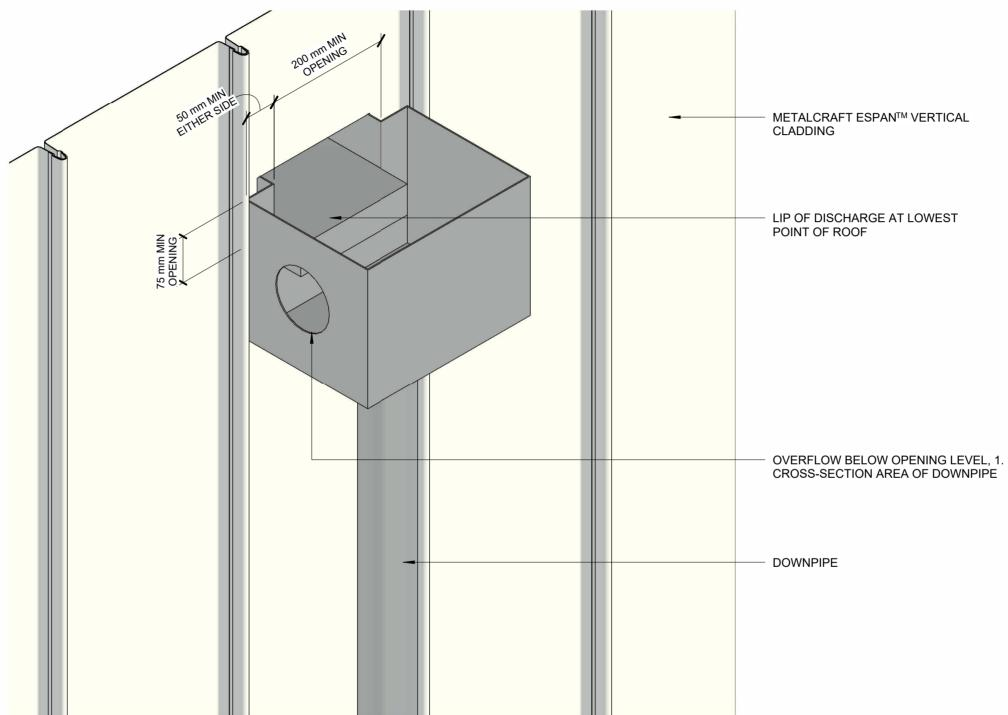




#### 3D WINDOW FLASHINGS COMMERCIAL VERTICAL CLADDING

Rev. 3.0

E 20





#### **3D RAINWATER HEAD** COMMERCIAL VERTICAL CLADDING

Rev. 3.0

Date DEC 2024

Scale

E 21