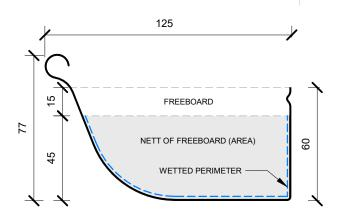
GUTTERS AND DOWNPIPES

GUTTERS AND DOWNPIPES

DETAIL LIST		Revision	<u>Date</u>
00	COVER SHEET		
01	125 Quarter Round Gutter	1.0	MAY 2024
02	Colonial Quad Gutter	1.0	MAY 2024
03	Quadline Gutter	1.0	MAY 2024
04	Half Round Gutter	1.0	MAY 2024
05	Squareline	1.0	MAY 2024
06	150 Quarter Round	1.0	MAY 2024
07	Old Gothic 125	1.0	MAY 2024
08	Box Gutter 115	1.0	MAY 2024
09	Box Gutter 125	1.0	MAY 2024
10	Box Gutter 175	1.0	MAY 2024
11	Box Gutter 300	1.0	MAY 2024
12	Downpipe	1.0	MAY 2024
13	Metalline Fascia 135	1.0	MAY 2024
14	Metalline Fascia 155	1.0	MAY 2024
15	Metalline Fascia 185	1.0	MAY 2024







TOTAL CROSS	5958mm ²
SECTIONAL AREA	
NETT OF FREEBOARD	4264mm ²
WETTED PERIMETER	181mm

OVERFLOW WITH SOFFIT =

BACK OF EXTERNAL GUTTER NEEDS TO BE POSITIONED 10mm BELOW TOP OF FASCIA HEIGHT AND HAVE A GAP OF AT LEAST 3mm.

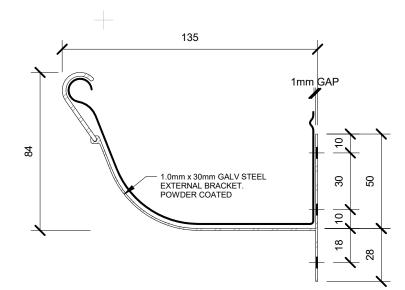
OVERFLOW WITH NO SOFFIT OVERHANG =

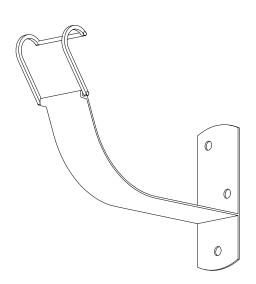
BACK OF EXTERNAL GUTTER NEEDS TO BE POSITIONED 10mm BELOW TOP OF FASCIA HEIGHT AND HAVE A GAP OF AT LEAST 10mm.

AS PER SECTION 5.3.2.3B OF THE NZ MRM COP.

MANUFACTURED IN PALMERSTON NORTH

- ALL DIMENSIONS ARE NOMINAL AND MAY VARY WITH MATERIAL
- *THE OVERFLOW SHOULD HAVE ADEQUATE CAPACITY. THE OVERFLOW OF THE GUTTER NEEDS TO BE CONSIDERED WHEN DESIGNING AND INSTALLING THE METALCRAFT ROOFING GUTTER*





3D GUTTER BRACKET

BRACKET SPACINGS 750MM MAX EXCEPT FOR SNOW LOAD AREAS = 600MM MAX.

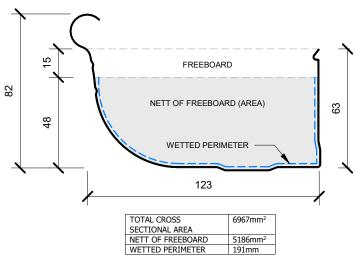
Roofing www.metalcraftgroup.co.nz

DISCLAIMER:
All details are to be used for indicative purposes only and the designer should consult both the MRM code of practice version 3.0 / 2022, E2 and all other relevant building codes Details of the supporting mechanisms are indicative only. Compliance of the supporting mechanisms is the responsibility of the designer. Construction detail can vary for wall cladding. The underlay is detailed as a single line for simplicity and is indicative only. Building paper type and method of installation should comply with underlay manufacturers recommendations and NZBC regulations.

125 Quarter Round Gutter

Reference MC Gutters

Date MAY 2024



MANUFACTURED IN PALMERSTON NORTH, HAMILTON, CROMWELL, CHRISTCHURCH, NEW PLYMOUTH

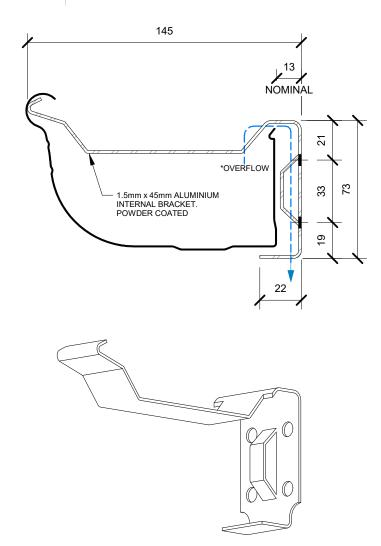
OVERFLOW WITH SOFFIT =

BACK OF EXTERNAL GUTTER NEEDS TO BE POSITIONED 10mm BELOW TOP OF FASCIA HEIGHT AND HAVE A GAP OF AT LEAST 3mm.

OVERFLOW WITH NO SOFFIT OVERHANG =

BACK OF EXTERNAL GUTTER NEEDS TO BE POSITIONED 10mm BELOW TOP OF FASCIA HEIGHT AND HAVE A GAP OF AT LEAST 10mm.

AS PER SECTION 5.3.2.3B OF THE NZ MRM COP.



3D GUTTER BRACKET

BRACKET SPACINGS 750MM MAX EXCEPT FOR SNOW LOAD AREAS = 600MM MAX.

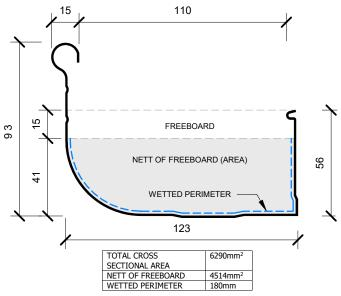
- ALL DIMENSIONS ARE NOMINAL AND MAY VARY WITH MATERIAL
- *THE OVERFLOW SHOULD HAVE ADEQUATE CAPACITY. THE OVERFLOW OF THE GUTTER NEEDS TO BE CONSIDERED WHEN DESIGNING AND INSTALLING THE METALCRAFT ROOFING GUTTER*



DISCLAIMER:
All details are to be used for indicative purposes only and the designer should consult both the MRM code of practice version 3.0 / 2022, E2 and all other relevant building codes Details of the supporting mechanisms are indicative only. Compliance of the supporting mechanisms is the responsibility of the designer. Construction detail can vary for wall cladding. The underlay is detailed as a single line for simplicity and is indicative only. Building paper type and method of installation should comply with underlay manufacturers recommendations and NZBC regulations.

Colonial Quad Gutter

Reference MC Gutters Date MAY 2024



MANUFACTURED IN AUCKLAND

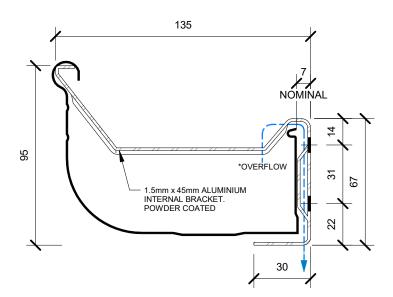
OVERFLOW WITH SOFFIT =

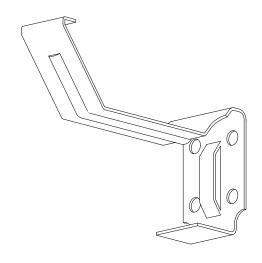
BACK OF EXTERNAL GUTTER NEEDS TO BE POSITIONED 10mm BELOW TOP OF FASCIA HEIGHT AND HAVE A GAP OF AT LEAST 3mm.

OVERFLOW WITH NO SOFFIT OVERHANG =

BACK OF EXTERNAL GUTTER NEEDS TO BE POSITIONED 10mm BELOW TOP OF FASCIA HEIGHT AND HAVE A GAP OF AT LEAST 10mm.

AS PER SECTION 5.3.2.3B OF THE NZ MRM COP.





3D GUTTER BRACKET

BRACKET SPACINGS 750MM MAX EXCEPT FOR SNOW LOAD AREAS = 600MM MAX.

- ALL DIMENSIONS ARE NOMINAL AND MAY VARY WITH MATERIAL

- *THE OVERFLOW SHOULD HAVE ADEQUATE CAPACITY. THE OVERFLOW OF THE GUTTER NEEDS TO BE CONSIDERED WHEN DESIGNING AND INSTALLING THE METALCRAFT ROOFING GUTTER*

Roofing www.metalcraftgroup.co.nz

DISCLAIMER:
All details are to be used for indicative purposes only and the designer should consult both the MRM code of practice version 3.0 / 2022, E2 and all other relevant building codes Details of the supporting mechanisms are indicative only. Compliance of the supporting mechanisms

is the responsibility of the designer. Construction detail can vary for wall cladding. The underlay is detailed as a single line for simplicity and is indicative only. Building paper type and method of installation should comply with underlay manufacturers recommendations and NZBC regulations.

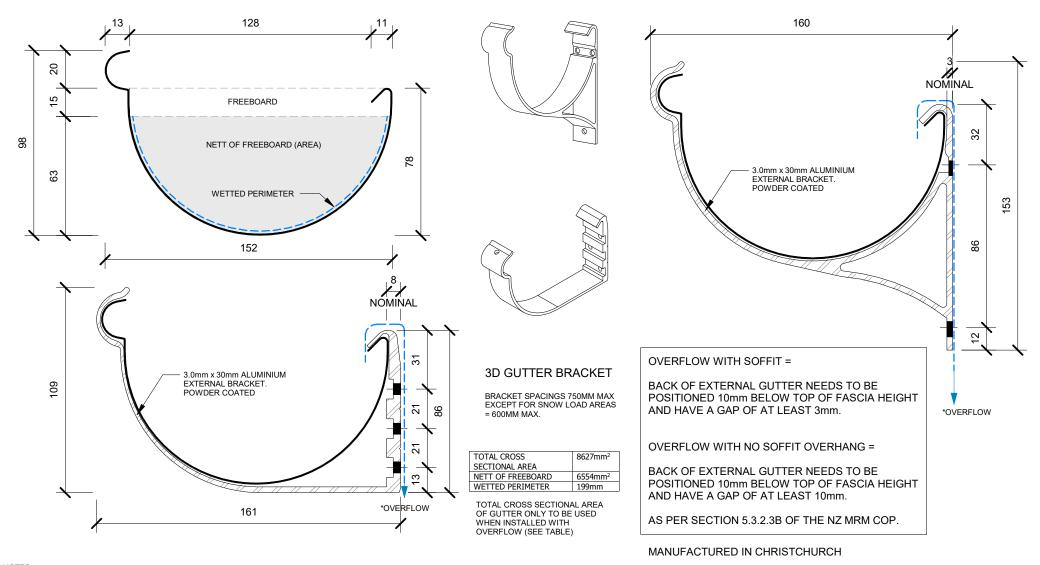
Quadline Gutter

Scale 1:2 @ A4

03

Reference MC Gutters

Date MAY 2024



- ALL DIMENSIONS ARE NOMINAL AND MAY VARY WITH MATERIAL
- *THE OVERFLOW SHOULD HAVE ADEQUATE CAPACITY. THE OVERFLOW OF THE GUTTER NEEDS TO BE CONSIDERED WHEN DESIGNING AND INSTALLING THE METALCRAFT ROOFING GUTTER*

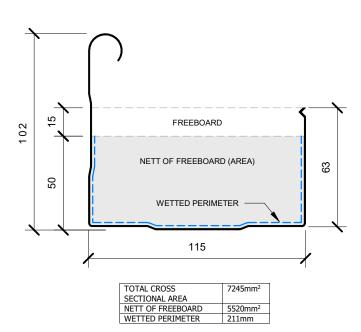
etalcraft Roofing www.metalcraftgroup.co.nz

DISCLAIMER:
All details are to be used for indicative purposes only and the designer should consult both the MRM code of practice version 3.0 / 2022, E2 and all other relevant building codes Details of the supporting mechanisms are indicative only. Compliance of the supporting mechanisms is the responsibility of the designer. Construction detail can vary for wall cladding. The underlay is detailed as a single line for simplicity and is indicative only. Building paper type and method of

Half Round Gutter

Reference MC Gutters

Date MAY 2024



OVERFLOW WITH SOFFIT =

BACK OF EXTERNAL GUTTER NEEDS TO BE POSITIONED 10mm BELOW TOP OF FASCIA HEIGHT AND HAVE A GAP OF AT LEAST 3mm.

OVERFLOW WITH NO SOFFIT OVERHANG =

BACK OF EXTERNAL GUTTER NEEDS TO BE POSITIONED 10mm BELOW TOP OF FASCIA HEIGHT AND HAVE A GAP OF AT LEAST 10mm.

AS PER SECTION 5.3.2.3B OF THE NZ MRM COP.

MANUFACTURED IN CHRISTCHURCH

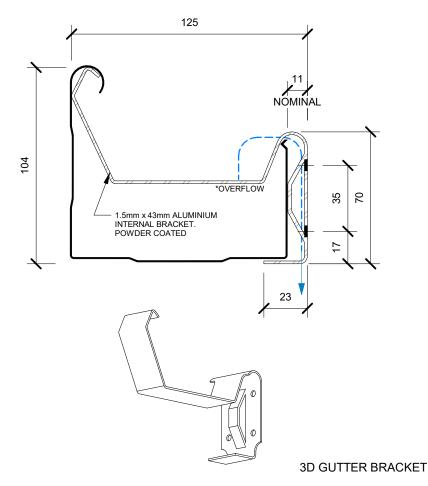
- *THE OVERFLOW SHOULD HAVE ADEQUATE CAPACITY. THE OVERFLOW OF THE GUTTER NEEDS TO BE CONSIDERED WHEN DESIGNING AND INSTALLING THE METALCRAFT ROOFING GUTTER* Roofing

www.metalcraftgroup.co.nz

- ALL DIMENSIONS ARE NOMINAL AND MAY VARY WITH MATERIAL

NOTES:

DISCLAIMER:
All details are to be used for indicative purposes only and the designer should consult both the MRM code of practice version 3.0 / 2022, E2 and all other relevant building codes Details of the supporting mechanisms are indicative only. Compliance of the supporting mechanisms is the responsibility of the designer. Construction detail can vary for wall cladding. The underlay is detailed as a single line for simplicity and is indicative only. Building paper type and method of installation should comply with underlay manufacturers recommendations and NZBC regulations.



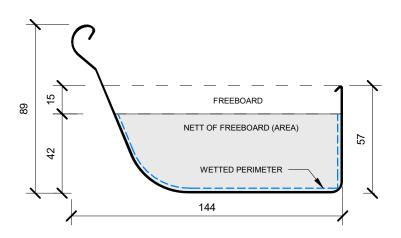
BRACKET SPACINGS 750MM MAX EXCEPT FOR SNOW LOAD AREAS = 600MM MAX.

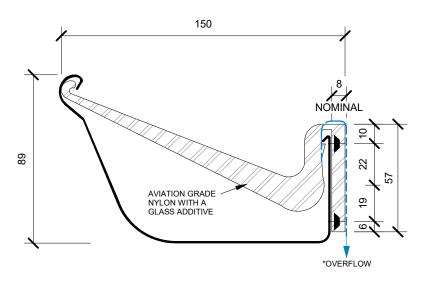
Squareline

Scale 1:2 @ A4

Reference MC Gutters

Date MAY 2024





OVERFLOW WITH SOFFIT =

BACK OF EXTERNAL GUTTER NEEDS TO BE POSITIONED 10mm BELOW TOP OF FASCIA HEIGHT AND HAVE A GAP OF AT LEAST 3mm.

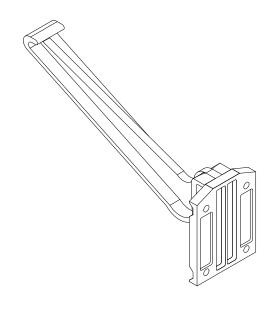
OVERFLOW WITH NO SOFFIT OVERHANG =

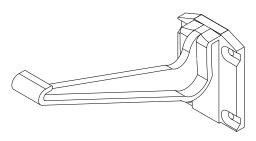
BACK OF EXTERNAL GUTTER NEEDS TO BE POSITIONED 10mm BELOW TOP OF FASCIA HEIGHT AND HAVE A GAP OF AT LEAST 10mm.

AS PER SECTION 5.3.2.3B OF THE NZ MRM COP.

TOTAL CROSS SECTIONAL AREA	6278mm ²
NETT OF FREEBOARD	4443mm ²
WETTED PERIMETER	180mm

TOTAL CROSS SECTIONAL AREA OF GUTTER ONLY TO BE USED WHEN INSTALLED WITH OVERFLOW (SEE TABLE)





3D GUTTER BRACKET

BRACKET SPACINGS 750MM MAX EXCEPT FOR SNOW LOAD AREAS = 600MM MAX.

MANUFACTURED IN TAURANGA

NOTES:

- ALL DIMENSIONS ARE NOMINAL AND MAY VARY WITH MATERIAL
- *THE OVERFLOW SHOULD HAVE ADEQUATE CAPACITY. THE OVERFLOW OF THE GUTTER NEEDS TO BE CONSIDERED WHEN DESIGNING AND INSTALLING THE METALCRAFT ROOFING GUTTER*



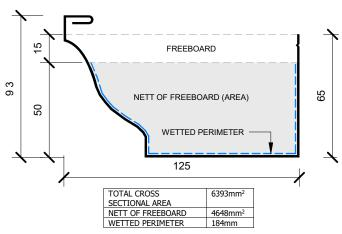
DISCLAIMER:
All details are to be used for indicative purposes only and the designer should consult both the MRM

code of practice version 3.0 / 2022, E2 and all other relevant building codes Details of the supporting mechanisms are indicative only. Compliance of the supporting mechanisms Is the responsibility of the designer. Construction detail can vary for wall cladding. The underlay is detailed as a single line for simplicity and is indicative only. Building paper type and method of installation should comply with underlay is manufacturers recommendations and NZBC regulations.

150 Quarter Round

Reference MC Gutters

Date MAY 2024



MANUFACTURED IN AUCKLAND

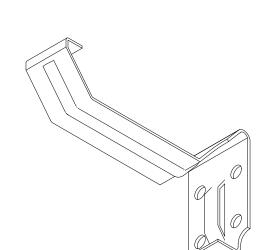
OVERFLOW WITH SOFFIT =

BACK OF EXTERNAL GUTTER NEEDS TO BE POSITIONED 10mm BELOW TOP OF FASCIA HEIGHT AND HAVE A GAP OF AT LEAST 3mm.

OVERFLOW WITH NO SOFFIT OVERHANG =

BACK OF EXTERNAL GUTTER NEEDS TO BE POSITIONED 10mm BELOW TOP OF FASCIA HEIGHT AND HAVE A GAP OF AT LEAST 10mm.

AS PER SECTION 5.3.2.3B OF THE NZ MRM COP.



31

131

1.5mm x 45mm ALUMINIUM INTERNAL BRACKET. POWDER COATED

*OVERFLOW

3D GUTTER BRACKET

BRACKET SPACINGS 750MM MAX EXCEPT FOR SNOW LOAD AREAS = 600MM MAX.

Old Gothic 125

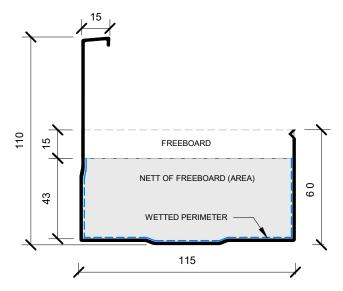
DISCLAIMER:
All details are to be used for indicative purposes only and the designer should consult both the MRM code of practice version 3.0 / 2022, E2 and all other relevant building codes Details of the supporting mechanisms are indicative only. Compliance of the supporting mechanisms

is the responsibility of the designer. Construction detail can vary for wall cladding. The underlay is detailed as a single line for simplicity and is indicative only. Building paper type and method of installation should comply with underlay manufacturers recommendations and NZBC regulations.

Metalcraft Roofing www.metalcraftgroup.co.nz

Reference MC Gutters Date MAY 2024 Scale 1:2 @ A4

Sheet



OVERFLOW WITH SOFFIT =

BACK OF EXTERNAL GUTTER NEEDS TO BE POSITIONED 10mm BELOW TOP OF FASCIA HEIGHT AND HAVE A GAP OF AT LEAST 3mm.

OVERFLOW WITH NO SOFFIT OVERHANG =

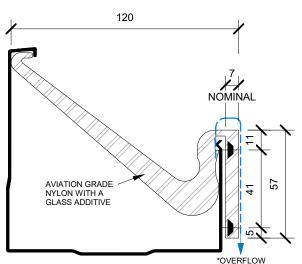
BACK OF EXTERNAL GUTTER NEEDS TO BE POSITIONED 10mm BELOW TOP OF FASCIA HEIGHT AND HAVE A GAP OF AT LEAST 10mm.

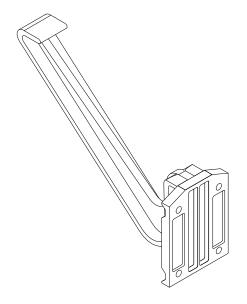
AS PER SECTION 5.3.2.3B OF THE NZ MRM COP.

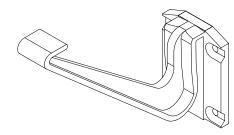
MANUFACTURED IN WELLINGTON

TOTAL CROSS	6900mm ²
SECTIONAL AREA	
NETT OF FREEBOARD	5175mm ²
WETTED PERIMETER	205mm

TOTAL CROSS SECTIONAL AREA OF GUTTER ONLY TO BE USED WHEN INSTALLED WITH OVERFLOW (SEE TABLE)







3D GUTTER BRACKET

BRACKET SPACINGS 750MM MAX EXCEPT FOR SNOW LOAD AREAS = 600MM MAX.

NOTES

- ALL DIMENSIONS ARE NOMINAL AND MAY VARY WITH MATERIAL
- *THE OVERFLOW SHOULD HAVE ADEQUATE CAPACITY. THE OVERFLOW OF THE GUTTER NEEDS TO BE CONSIDERED WHEN DESIGNING AND INSTALLING THE METALCRAFT ROOFING GUTTER*



DISCLAIMER:
All details are to be used for indicative purposes only and the designer should consult both the MRM

code of practice version 3.0 / 2022, E2 and all other relevant building codes
Details of the supporting mechanisms are indicative only. Compliance of the supporting mechanisms
is the responsibility of the designer. Construction detail can vary for wall cladding. The underlay is
detailed as a single line for simplicity and is indicative only. Building paper type and method of
installation should comply with underlay manufacturers recommendations and NZBC regulations.

Box Gutter 115

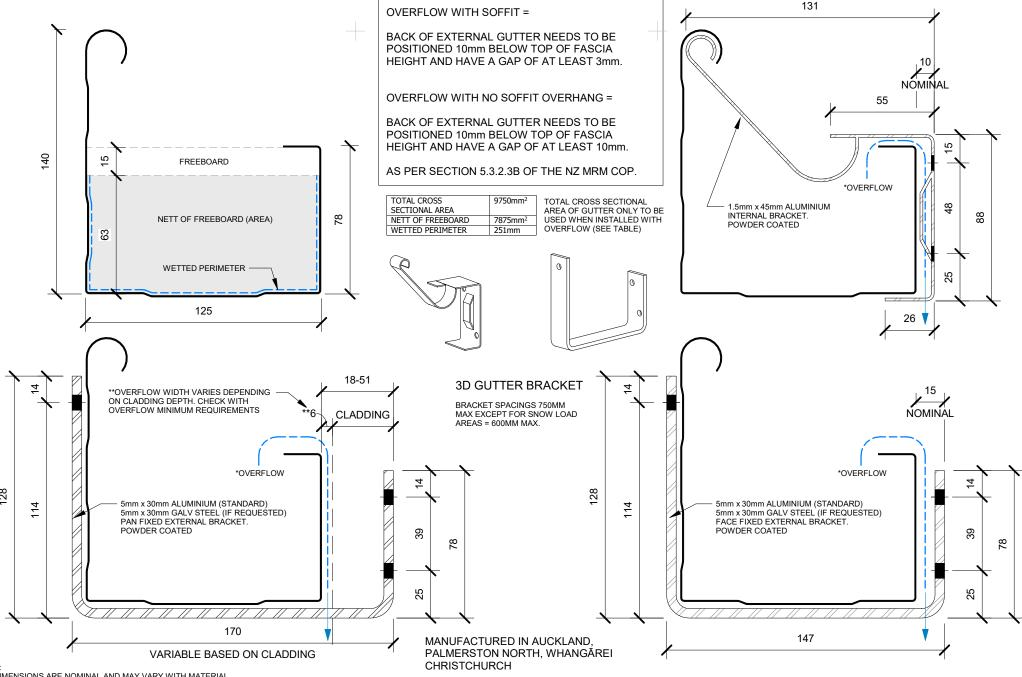
Reference MC Gutters

Date MAY 2024

Scale 1:2 @ A4

heet

80



- ALL DIMENSIONS ARE NOMINAL AND MAY VARY WITH MATERIAL
- *THE OVERFLOW SHOULD HAVE ADEQUATE CAPACITY. THE OVERFLOW OF THE GUTTER NEEDS TO BE CONSIDERED WHEN DESIGNING AND INSTALLING THE METALCRAFT ROOFING GUTTER*



DISCLAIMER:
All details are to be used for indicative purposes only and the designer should consult both the MRM code of practice version 3.0 / 2022, E2 and all other relevant building codes Details of the supporting mechanisms are indicative only. Compliance of the supporting mechanisms is the responsibility of the designer. Construction detail can vary for wall cladding. The underlay is detailed as a single line for simplicity and is indicative only. Building paper type and method of installation should comply with underlay manufacturers recommendations and NZBC regulations.

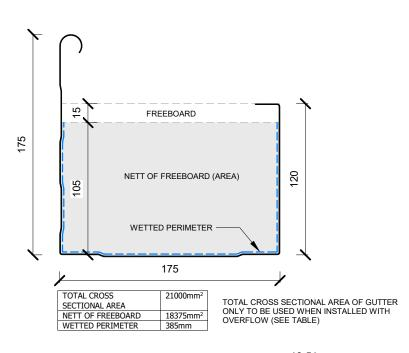
Box Gutter 125

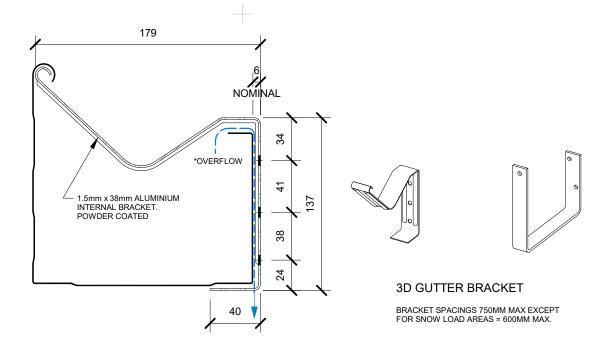
Reference MC Gutters

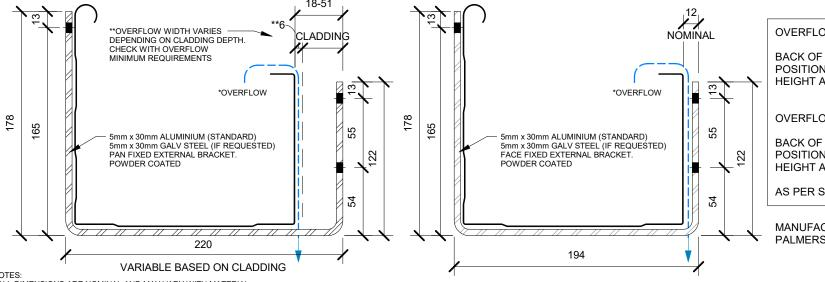
Date MAY 2024

Scale 1:2 @ A4

Sheet







OVERFLOW WITH SOFFIT =

BACK OF EXTERNAL GUTTER NEEDS TO BE POSITIONED 10mm BELOW TOP OF FASCIA HEIGHT AND HAVE A GAP OF AT LEAST 3mm.

OVERFLOW WITH NO SOFFIT OVERHANG =

BACK OF EXTERNAL GUTTER NEEDS TO BE POSITIONED 10mm BELOW TOP OF FASCIA HEIGHT AND HAVE A GAP OF AT LEAST 10mm.

AS PER SECTION 5.3.2.3B OF THE NZ MRM COP.

MANUFACTURED IN AUCKLAND, PALMERSTON NORTH, CHRISTCHURCH

- ALL DIMENSIONS ARE NOMINAL AND MAY VARY WITH MATERIAL

- *THE OVERFLOW SHOULD HAVE ADEQUATE CAPACITY. THE OVERFLOW OF THE GUTTER NEEDS TO BE CONSIDERED WHEN DESIGNING AND INSTALLING THE METALCRAFT ROOFING GUTTER*

Roofing www.metalcraftgroup.co.nz

DISCLAIMER:
All details are to be used for indicative purposes only and the designer should consult both the MRM

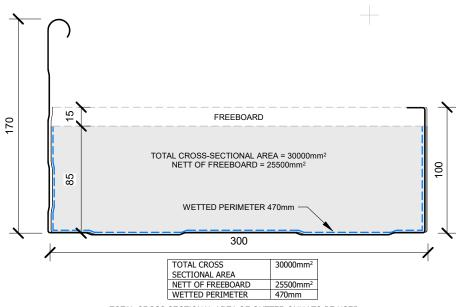
code of practice version 3.0 / 2022, E2 and all other relevant building codes Details of the supporting mechanisms are indicative only. Compliance of the supporting mechanisms is the responsibility of the designer. Construction detail can vary for wall cladding. The underlay is detailed as a single line for simplicity and is indicative only. Building paper type and method of

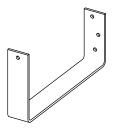
Box Gutter 175

Reference MC Gutters

Scale 1:3 @ A4

Sheet





3D GUTTER BRACKET

BRACKET SPACINGS 750MM MAX EXCEPT FOR SNOW LOAD AREAS = 600MM MAX. OVERFLOW WITH SOFFIT =

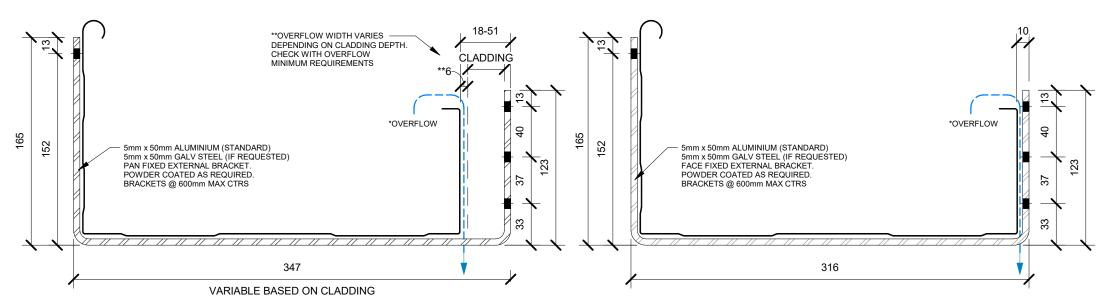
BACK OF EXTERNAL GUTTER NEEDS TO BE POSITIONED 10mm BELOW TOP OF FASCIA HEIGHT AND HAVE A GAP OF AT LEAST 3mm.

OVERFLOW WITH NO SOFFIT OVERHANG =

BACK OF EXTERNAL GUTTER NEEDS TO BE POSITIONED 10mm BELOW TOP OF FASCIA HEIGHT AND HAVE A GAP OF AT LEAST 10mm.

AS PER SECTION 5.3.2.3B OF THE NZ MRM COP.

MANUFACTURED IN AUCKLAND, PALMERSTON NORTH, CHRISTCHURCH



NOTES

- ALL DIMENSIONS ARE NOMINAL AND MAY VARY WITH MATERIAL
- *THE OVERFLOW SHOULD HAVE ADEQUATE CAPACITY. THE OVERFLOW OF THE GUTTER NEEDS TO BE CONSIDERED WHEN DESIGNING AND INSTALLING THE METALCRAFT ROOFING GUTTER*



DISCLAIMER:

All details are to be used for indicative purposes only and the designer should consult both the MRM code of practice version 30,7202. E2 and all other relevant building codes
Details of the supporting mechanisms are indicative only. Compliance of the supporting mechanisms is the responsibility of the designer. Construction detail can vary for wall cladding. The underlay is detailed as a single line for simplicity and is indicative only. Building paper type and method of of the state of the sta

Box Gutter 300

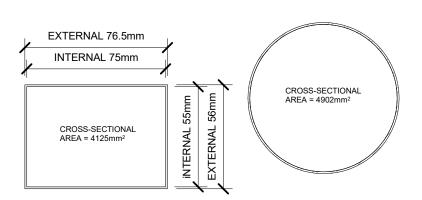
Reference MC Gutters

Date MAY 2024


Scale 1:3 @ A4

Sheet

<u> 11</u>







RECTANGULAR DOWNPIPE INTERNAL - 75mmx55mm EXTERNAL 76.5mmx56mm

80mm INTERNAL - 79mm EXTERNAL - 81.5mm

ROUND DOWNPIPE 80mm

100mm INTERNAL - 101mm EXTERNAL - 103mm 150mm INTERNAL - 158mm EXTERNAL - 159.5mm

RECTANGULAR DOWNPIPE

MANUFACTURED IN CHRISTCHURCH, TAURANGA MANUFACTURED IN CHRISTCHURCH

ROUND DOWNPIPE 100mm

MANUFACTURED IN CHRISTCHURCH, TAURANGA **ROUND DOWNPIPE 150mm**

MANUFACTURED IN CHRISTCHURCH

- ALL DIMENSIONS ARE NOMINAL AND MAY VARY WITH MATERIAL
- *THE OVERFLOW SHOULD HAVE ADEQUATE CAPACITY. THE OVERFLOW OF THE GUTTER NEEDS TO BE CONSIDERED WHEN DESIGNING AND INSTALLING THE METALCRAFT ROOFING GUTTER*

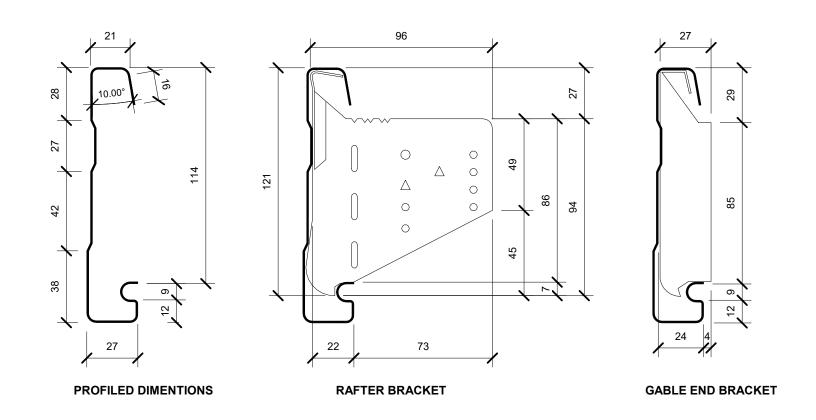


DISCLAIMER:
All details are to be used for indicative purposes only and the designer should consult both the MRM code of practice version 3.0 / 2022, E2 and all other relevant building codes
Details of the supporting mechanisms are indicative only. Compliance of the supporting mechanisms is the responsibility of the designer. Construction detail can vary for wall cladding. The underlay is detailed as a single line for simplicity and is indicative only. Building paper type and method of installation should comply with underlay manufacturers recommendations and NZBC regulations.

Downpipe

Reference MC Gutters

Date MAY 2024



MANUFACTURED IN AUCKLAND

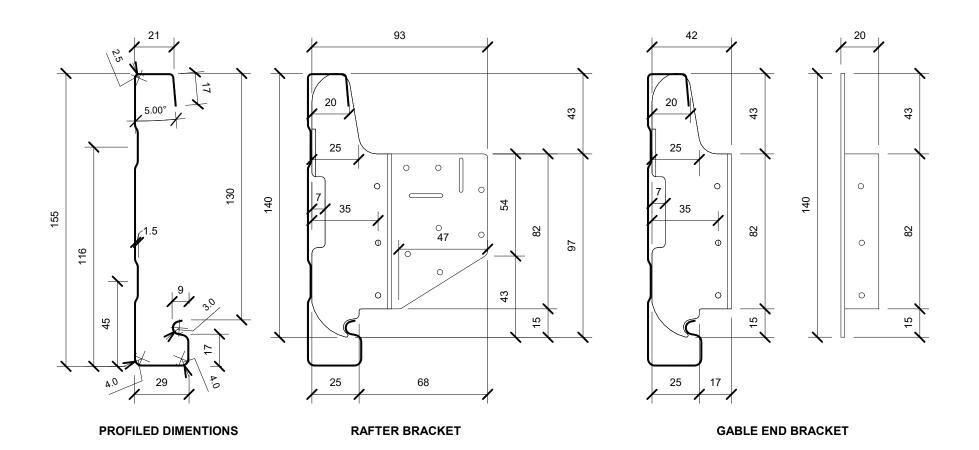


DISCLAIMER:
All details are to be used for indicative purposes only and the designer should consult both the MRM code of practice version 3.0 / 2022, E2 and all other relevant building codes
Details of the supporting mechanisms are indicative only. Compliance of the supporting mechanisms is the responsibility of the designer. Construction detail can vary for wall cladding. The underlay is detailed as a single line for simplicity and is indicative only. Building paper type and method of installation should comply with underlay manufacturers recommendations and NZBC regulations.

Metalline Fascia 135

Reference MC Gutters

Date MAY 2024



MANUFACTURED IN WELLINGTON, WHANGĀREI, TAURANGA

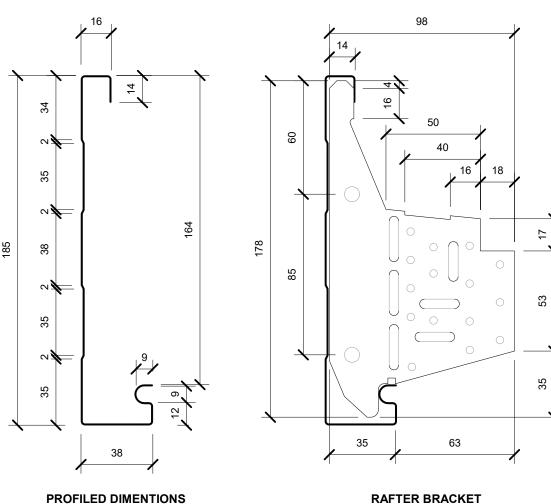


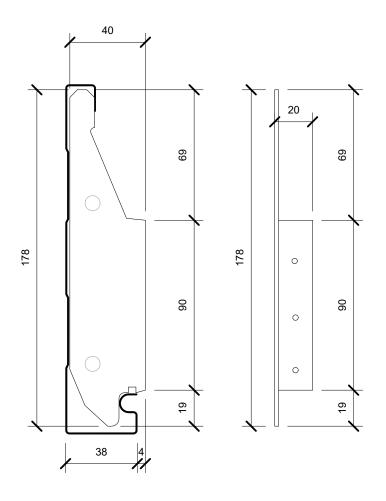
DISCLAIMER:
All details are to be used for indicative purposes only and the designer should consult both the MRM code of practice version 3.0 / 2022, E2 and all other relevant building codes
Details of the supporting mechanisms are indicative only. Compilance of the supporting mechanisms is the responsibility of the designer. Construction detail can vary for wall cladding. The underlay is detailed as a single line for simplicity and is indicative only. Building paper type and method installation should comply with underlay is manufacturers recommendations and NZBC regulations.

Metalline Fascia 155

Reference MC Gutters

Date MAY 2024 Scale 1:2 @ A4





GABLE END BRACKET

MANUFACTURED IN PALMERSTON NORTH, HAMILTON, CHRISTCHURCH, CROMWELL, NEW PLYMOUTH



DISCLAIMER:
All details are to be used for indicative purposes only and the designer should consult both the MRM code of practice version 3.0 / 2022, E2 and all other relevant building codes
Details of the supporting mechanisms are indicative only. Compliance of the supporting mechanisms is the responsibility of the designer. Construction detail can vary for wall cladding. The underlay is detailed as a single line for simplicity and is indicative only. Building paper type and method installation should comply with underlay is manufacturers recommendations and NZBC regulations.

Metalline Fascia 185

Reference MC Gutters

Date MAY 2024

Scale 1:2 @ A4

15